

VDN.FP+I+ST

Safety solid handwheels

Duroplast

High-strength, reinforced phenolic based (PF) Duroplast, black colour, glossy finish.

RING

Matte anodised aluminium.

(ELESA Original design - Reg. U.S. Pat. & TM Off.)

STANDARD EXECUTION

Safety coupling bushing with "Pull-coupling" assembly GN 000.5 (see page 185) hardened steel with ground sliding surfaces, reamed assembly hole and keyway in compliance with DIN 6885/2 tolerance P9 (see page A16).

Revolving handle I.301+x (see page 574) in Duroplast.

SPECIAL EXECUTIONS ON REQUEST

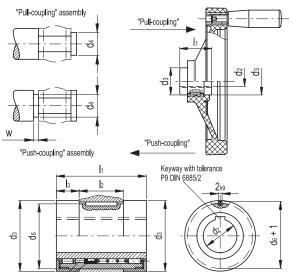
These handwheels can be supplied with "Push-coupling". By inserting the bushing the other way round, the handwheel operates opposite to the standard way.

INSTRUCTIONS OF USE

Safety handwheels are designed in accordance with accident prevention rules: in case of push or accidental pressure when the machine is operating, the handwheel is disengaged and is in the rest position. Only by "Pulling" the handwheel parallel to the axis can the shaft operate: the two toothed elements inside the bushing fit into each other in order to couple the handwheel to the shaft. The handwheel returns automatically to its rest position when it is released after the operation.

ERGONOMY

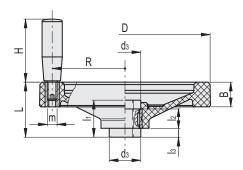
The rim with internal rear scallops makes the grip and the manoeuvre of the handwheel easier.

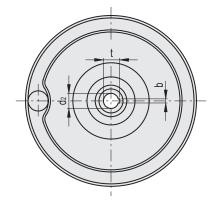


Nut for fitting bushing



ELESA Original design





Code	Description	D	d 2 H7	L	В	d3	d4 max	d 6	l1	I2 ±0.2	13	н	m	R	Wmin	t	b	47
73728	VDN.125 FP+I+ST12	125	12	58	28	29	17	25 -0.05	42	18	12	65	M8	50	4	13.1	4	465
73738	VDN.150 FP+I+ST14	150	14	67	30	33	21	29 -0.05	48	20	14	65	M8	62	4	15.3	5	650
73748	VDN.175 FP+I+ST14	175	14	69	32	33	21	29 -0.05	48	20	14	80	M10	72.5	4	15.3	5	810
73758	VDN.200 FP+I+ST18	200	18	72	32	39	26	35 -0.05	50	24	13	90	M10	82	4	19.7	6	1220
73778	VDN.250 FP+I+ST22	249	22	82	36	46	30	41 -0.05	54	28	13	90	M10	106	4	23.7	6	1670

Toothing

Handwheel